



ÖCHSNER-BOOTE is a popular and well-known family business. Already in the second generation, we stand for perfection, new development and technical attention to detail. The years of experience are best transferred to the products and are very early integrated in the design and development of the boats.

In our own exhibition halls we offer the possibility to get comprehensive personally and **individually adviced** on all boat models.

By eliminating importers and dealers, we can offer our customers top quality at top prices.

Trailerability is extremely important to us. Therefore, we rely on our own trailers, which are finished with us and offer ideal settings for easy slipping and a pleasant ride on the road.


We can proudly claim to offer the **largest trailable cabin cruiser** with state-of-the-art WIDE-BEAM hull and exclusive living space. What was considered completely impossible years ago has been achieved by the team from Öchsner-boote.

We give our customers many tricks and techniques to help them fully enjoy the latest technology.

Each boat transfer includes a comprehensive instruction in the boat and a ride on the water including the slipping process. Only when you are satisfied, we are satisfied.

Your team from ÖCHSNER-BOOTE

2



4		•••••	LING	TRAVEL	SY	ER - EA	TRAIL
6	SPECIAL	US	MAKES	WHAT	&	BEAM	WIDE
8				•••••	CE	SERVIC	OUR

OUR MODELS

10		SX20-YACHTLIN
22		SR25 -YACHTLIN
34		29 -YACHTLINE
46	Ξ	SRX30 -YACHTL
564	ECHNIC & FUNCTIONS	INBOARD ENGINES

TRAILER

Size and weight of the boats trailerable by a car is limited by law. For us, the theme of "trailer" is anchored elementarily. Therefore, our boat models are developed on simple trailers from the first idea to the finished boat.

We only achieve this due to state-of-the-art manufacturing processes and the use of the latest materials. After all, our boats should absolutely meet the high safety and quality standards.

The simple transport of our boats gives you many advantages. The flexibility to independently transport the boat to the desired location without having to deal with regulations, prohibitions or special permits creates a lot of freedom for our customers.

The lower weight, compared to conventional boats of comparable size, gives you more possible towing vehicles. On the boat market, there are boat models with the same length that weigh 500kg - 1,500kg more.

Individual equipment and different support loads of the towing vehicles influence the weight distribution. It goes without saying that we therefore adjust our trailers to your boat for the best possible ride comfort. All our boats you can independently slip in and out. In this way, you are able to plan and act completely independently. Once a slip point is available, you bring the boat into the water shortly.

Less weight means less draft in the water. Any mass that does not have to be accelerated below, but above the surface of the water helps to save energy. In this way we achieve low fuel consumption and your range increases noticeably.

In addition, you can drive into shallower waters and so reach places that were previously inaccessible.







RAVELING.



... EXPLORE SOMETHING NEW

WIDE-BEAM hulls are developed, produced and delivered exclusively to the end customer by us. A combination of state-of-the-art production processes and complex manual work is used for production in order to meet our high standards of quality and durability.

What makes the WIDE-BEAM hull special?

Compared to a conventional, V-shaped hull, the WI-DE-BEAM hull ensures a **stable side position** when standing still thanks to its extended hull flanks and the resulting wider contact area on the water. With slow displacement travel, the WIDE-BEAM technology results in **ideal straight-line stability** and convinces with a barely noticeable rise in the bow when accelerating.

As soon as the boat lifts out of the water, the side flanks only serve to stabilize or compensate for cross waves. The actual running comfort is now taken over by the trunk via its specially shaped stringers. This combination enables us to achieve top **rough water driving characteristics**.

More buoyancy at the stern also reduces the draft and the mass that has to be accelerated by the water. The reduced friction **reduces fuel consumption noticeably** and up to **22% less** engine power is required to get the boat on plane and keep it on plane very quickly.

WIDTH IS RUNNING...

-SKIPPER WASSERSPORTMAGAZIN-

WIDE-BEAM HULL

STANDARD HULL



FEATURES:

- Optimal lateral stability in rest or slow driving
- Still without special permission trailerable
- Extremely noticeable fuel economy
- 22% more engine power with the same driving characteristics
- Improved rough water properties
- Lower draft
- Maximum acceleration values
- Easy slipping
- No restrictions when craning



HANDCRAFTED

Our boats are completely manufactured by manual laying (hand-laminated). This allows us to implement more complex shapes, different wall thicknesses and our honeycomb structure. While other techniques are faster, they do not achieve this consistent build quality, the complexity of the parts, and in the end, they are much heavier.

GRP-HONEYCOMB-STRUCTURE

We manufacture parts of the -Yachtline- models from a GRP honeycomb sandwich composite. This method is characterized by very good alternating strength under oscillating stress and dimensional stability with strong temperature fluctuations. This modern "honeycomb" structure helps us to greatly reduce the weight and to optimize the stability and strength of the boat.



DOUBLE-SHELLED HULL

The double-shelled hull construction made of fiberglass-reinforced plastic (GRP) also ensures high stability and is lighter than a conventional hull. It offers you the greatest possible safety and, due to intermediate ventilation, ensures a pleasant climate in the cabin.



LOW-WOOD-SYSTEM

This does not use wood to stiffen the hull, as in the conventional construction, but a complete laminate ribbed system. Due to this elaborate design your ship will keep its stability and safety as on the first day the entire boat life, despite moisture and other influences.







EXPERIENCE REPORTS

Our customers are invited to share their experiences with others. On our homepage you can see reports from our customers about all boat models. So you have the opportunity to benefit from the practical experience of our boaters.



TEST REVIEWS

Our boats are regularly tested by various specialist magazines. These tests are also available online for everyone.



ONLINE ACCESS

As an additional service, we provide an online portal where our customers can find Owner's Manual, Declarations of Conformity, Manuals and many other documents related to your boat. Service work and repairs can also be ordered online.



INSTRUCTION

In the online portal you will also find the instructions and explanations for your boat as a video. So you can already prepare for your boat and, if necessary, refresh everything again.



BOAT HANDOVER

We take a lot of time for briefing and handing over the boats. All our customers receive a detailed training including tips and tricks for your boat. Of course we also take the time to answer all your questions.

WEIGHT

Especially the weight is a sensitive topic. We are often asked: "The boat is really trailerable? Without tricks?" Our boats are naturally weighed. The larger models we weigh together in the presence of the customer at the handover. Only then we can send you with a clear conscience on the journey.



SX20 -YACHTLINE-

TOTAL LENGTH	5,95 m
TOTAL WIDTH	2,28 m
TOTAL WEIGHT with engine and trailer	from 1.500 kg
PERSONS	6
CE-KATEGORY	С
CABINS / BEDS	1 / 2+1
TOTAL HEIGHT on trailer	2,52 m
DRAFT in shallow water position	0,42 m









SX20 -YACHTLINE-





The **double-shelled cabin** with intermediate ventilation ensures a good room climate. It is separated from the cockpit by a lockable and tinted sliding door and offers a lot of space and comfort with the large lying area. Double bed, mirrors, storage under the mattress and generous side storage compartments are our standard.

The dressing area, which can also be used as a lying surface thanks to inlaid cushions, maximizes the space available.

Interior & exterior upholstery in mocca with contrasting decorative and fell seams, this creates a very appealing appearance and a **long dimensional stability** of the individual upholstered elements.

On the portside and starboard side there are spacious **storage compartments**, which provide enough space for clothing due to the large cabin length. There is plenty of space for **additional luggage** under the entire bed area. The shelf in the bow can also be used as a step to access the foredeck through the large hatch.





The **pantry block** made of an easy-care and rounded GRP molding contains a large sink with pre-installed water drain, side ventilation windows and a skylight.

The **toilet room** is ergonomically designed and can be equipped with a corresponding toilet system. The side window provides ideal ventilation.





The **bow lying area** can be reached either via the gangway on both sides or through the large hatch in the cabin.

Huge and easily accessible **storage compartments** under the U-shaped rear bench take your necessary on-board equipment such as ropes, life jackets, folding bicycles or snorkeling equipment of the family.

In the front area of the cockpit is a special compartment for the necessary fenders and an interior mold for personal items such as suntan lotion, capy or mobile phone are integrated into the side wall.

Under the sliding door there is a small shelf that offers a safe place for sea charts, books or magazines.

Easy and convenient access through the rear entrance. Easy-care material selection, longevity even under UV and salt water use and a great look are the focus of the generously held outdoor area.






Sunbathing or reading - the sun lounger cushion can do both...



... and offers two mounting options for lying and sitting.

Stainless steel bow fitting with anchor box and anchor fastening system. Open pulpit allows convenient entry and exit. Massive stainless steel cleats for easy and safe docking of your ship.





Ventilated seats with flip-up function guarantee unlimited driving pleasure.

Full control

Our chartplotter has integrated Wi-Fi. The corresponding app lets you view the complete chartplotter incl. All functions from your tablet or smartphone.



Join the community

Everyone has the opportunity to rate marinas or attractions and give feedback.

You can retrieve this information no matter where you are.





Easy synchronization

You can plan your next trip from the comfort of your own home, set waypoints and download maps. These are seamlessly synchronized to the on-board chartplotter.



Matching maps can be downloaded directly from the ActiveCaptain app. This ensures at all times that your map material is compatible with the device and you receive the existing updates.

Map or device updates can be conveniently viewed and downloaded at home. The updates are automatically installed on the next visit on board. The expansion of SD cards and updates via the computer are a thing of the past.



IONDA

An upholstery element from the cabin is used in the cockpit to increase the lying surface

VACHTLINE

5820.

ooushen

Si

TOURING-PACKAGE

Camper cover Fully enclosed cockpit area with comfortable headroom

Cockpitpersenning Made of lightweight and durable material

Refrigerator Including ice box

Toilet facility With integrated and removable chemical tank

Double battery system Including battery selector switch

Water pressure system With stern shower, water tank and tap at the sink





BO



ordispers

VACHTLINE

1000



SZO-YACHTLINE

FLEXIBLE SPACE OFFER

COMFORTABLE SUNDECK CUSHION

LARGE TOILET FACILITY



HONDA MARÍNE



BLAST - Honda's exclusive control system can be used to adjust the optimum torque under all conditions by controlling ignition and fuel conditioning.





PROGRAMMED FUEL INJECTION (PGM-FI)

The state-of-the-art computer-controlled gasoline injection system enables a precisely metered amount of fuel and ensures easy starting, a reduction in fuel consumption, optimized exhaust emissions and extended mileage.

Both boaters and the environment benefit from state-of-the-art engine technology.





ECOMO (ECONOMY CONTROLLED MOTOR)

The engine's permanently controlled air / fuel mixture minimizes pollutants resulting from combustion, e.g. nitrogen, hydrocarbon and carbon monoxide. This exclusive Honda technology easily undercuts the world's most important emission regulations and reduces fuel consumption by up to 13 percent compared with comparable models.





TOTAL LENGTH	8,04 m
TOTAL WIDTH	2,48 m
TOTAL WEIGHT with engine and trailer	from 2.500kg
PERSONS	7
CE-KATEGORY	С
CABINS / BEDS	2/3+2
TOTAL HEIGHT on trailer	2,75 m
DRAFT in shallow water postion	0,62 m








SR25 -YACHTLINE-



The cabin has a double bed with fine upholstery design, which can be increased by using additional elements. In addition, also on the side of the bed extending shelves offer the possibility of stowing more utensils.





The adjoining single bunk is also equipped with comfortable cushions, which can be used in the cockpit to enlarge the lying surface.



SR25 - YACHTLINE-

The functional sanitary room is spacious and has a toilet, shower and a sink. Storage space, a large mirror and a window complete the high-quality overall impression.

The gangway is secured on both sides by a railing at a comfortable height, which rises towards the bow and ends in an open pulpit with tread. Further safety is provided by 6 stainless steel cleats, which make it easy to put on the boat.









SR25 - YACHTLINE-



SR25 SeaLounge

Here, 2 people can enjoy the atmosphere at the stern of the boat to the fullest with a cool drink.

The height-adjustable headrest can be adjusted individually.




-Chill & Go-

Water seat / gangway / bathing ladder Ideal for every beach holiday. Due to the in-telligent technic, you can extend the gangway while mooring. When bathing, the gangway can be used as a bath seat at the water level.



Bathing platform

It creates a pleasant amount of space and fits per-fectly into the design of the SR25 yachtline. An extra large bathing ladder helps getting in and out.





Cockpit area/ stern seating area The cockpit of our SR25 testifies to true size. It can easily accommodate 5 people on the U-shaped seating area. Due to a new technic, all backrests can be adapted to individual seating positions. In addition, the backrest can be completely lowered, creating a huge lying surface. Under the seat hides the easily accessible stern storage space. All this gives you the necessary flexibility and comfort for a relaxed time on your ship.





Multifunctional roof

The robust and practical multi-functional roof can be adjusted to the desired position, depending on the sun's position. In addition, the optionally available sun protection sail can be attached here.

SR25 -YACHTLINE-



Pantry - the driver's cab can be converted into a pantry incl. sink. The table can be used here as a bar and be aligned to the bow or stern as needed.





In the stern area, the table can also be used. You can align this either forward to the bed or back to the bathing platform,





SR25 -YACHTLINE-



"EASY TO-DO" - TECHNIC PACKAGE

Glass cockpit 10" Chartplotter, instruments (free arrangement on request), music, etc.

Speed control system

For your ideal cruising speed

Trim assistant For reduced consumption - completely automatically Driving pleasure without compromise, ideal fuel efficiency

E-KEY System Keyless operation of the engine, start-stop

Electronic gear For easy operation without effort, even in tight harbor maneuvers

Engine data display In multi-functional display

Trip computer

For the ideal overview (consumption values, average daily consumption, used fuel since the start of the day)

Waterski assistant

Volvo Penta's electronic train speed control system for wakeboarding and waterskiing ensures constant engine speed compliance even under varying load conditions.

Fuel pre-filter system Including water separator for more safety

DAB+ antenna

For the modern transmission in the best sound quality, which also leaves room for program-accompanying additional information such as traffic data, title and artist or the latest news headlines.

Battery - Upgrade (AGM-Battery-Set)

This upgrade allows you to charge faster and with more power than conventional batteries. If necessary, you can also deliver correspondingly larger amounts of electricity to electricity consumers.

Premium sound system

Speaker in the cockpit area, operation via glass cockpit





E-KEY

The electronic "ignition key system" from Volvo Penta. For engine start and stop at the touch of a button.

Best possible control

By using the EVC system, shifting can be performed accurately and with little effort.

Speed control system

A pre-set engine speed is maintained even in changing sea conditions



Trim assistant

Ensures a pleasant driving behavior and fully automatically corrects the position of the Z-drive, which increases fuel efficiency enormously

Glass cockpit system

The glass cockpit is designed for skippers who want high performance, ease of use and built-in functions. The chartplotter with a large multitouch widescreen display presents all relevant information and instruments clearly. The individual views can be adapted to your own needs.



Extended Auto Guidance

Just enter your destination and Garmin's patented Auto Guidance technology instantly scans appropriate maps and creates a secure, virtual route on the display so you can avoid low bridges, shallow water and other obstructions on your road map.

Ultimate networked boat-app

With the free ActiveCaptain app, you can manage marine activities anywhere. It creates a simple but powerful connection between your mobile device and the glass cockpit, map material and the boating community. You have unlimited access to your cards anywhere and can purchase new ones. Smart notifications displayed on the chart plotter keep you up to date and allow you to plan trips in advance. ActiveCaptain is also automatically synchronized with the chart plotter. You will receive notifications for software updates and can decide when they should be downloaded to the device.



GIANT BATHPLATFORM MULTIFUNCTIONAL ROOF BOWTHRUSTER WATER SEAT









TOURING-PACKAGE

Side parts for the multifunctional roof (camper cover)

Made to measure in saddler quality, the side panels can be attached at the multi-functional roof and close the boat with a completely stable camper cover.

Cockpitpersenning

Protects the boat including bathing platform and multi-functional roof from environmental influences

Sunlounger - sundeck

Comfortable sunbed, very light high quality material, practical with compact pack size, easy to stow away

Sun protection sail - bow area The sail is used to shade the sunbathing area at the bow

Sun Protection - side part This side part, which is attached to the multi-functional roof, can also be shaded in the cockpit to starboard or port side

Electric ceramic toilet with automatic flush and softclose function

Dirty water pump For easy drainage at the push of a button, the tank can be emptied if necessary.

Electric anchor winch With 25m chain, anchor galvanized, overload safety switch, VA automatic rolling, can be operated from the cockpit

Remote control for winch For practical operation without having to stand at the driver's stand

Remote control for bow thruster Makes any docking maneuver easy



TOTAL LENGTH	9,05 m
TOTAL WIDTH	2,55 m
TOTAL WEIGHT with engine and trailer	3.350 kg - 3.500 kg
PERSONS	8
CE-KATEGORY	В
CABINS / BEDS	3/6
TOTAL HEIGHT on trailer	3,28 m
DRAFT in shallow water position	0,60 m





29 -YACHTLINE-

r,

i0



The underfloor cabin with light and ventilation tower is spacious, high and bright. It offers a sleeping area for 2 people with comfortable cushions and 2 windows for ventilation.



The comfortable bench in the salon can be converted into a comfortable lying surface with just a few simple steps. This is followed by a spacious wardrobe with clothes rail. The salon is complemented by practical shelves to clean up smaller items.

The room concept has been thought out down to the smallest detail. The step into the luxurious salon is also used sensibly and, due to its proximity to the pantry, can be used as a practical trash can, for example.

3

29 -YACHTLINE-



29 -YACHTLINE-

The luxurious owner's cabin is separated by a door from the salon and impresses with an impressive design features. The ceiling and reading lights as well as the generous window areas ensure optimum illumination of the cabin. Large storage spaces under the lying surface complete the standard premium class of the Yachtline series.



Spacious storage compartments extend to the side of the double bed and the dressing area can be extended by inserting cushion elements into a continuous lying area.



The sanitary room has a shower and around the sea toilet arrange a sink, storage and hanging elements and cup holders. The lighting is complemented by two bright windows, which also provide good ventilation.

"EASY TO-DO" - TECHNIC PACKAGE

Glass cockpit 10"

Chartplotter, instruments (free arrangement on request), music, etc.

Speed control system For your ideal cruising speed

Trim assistant

For reduced consumption - completely automatically Driving pleasure without compromise, ideal fuel efficiency

E-KEY System Keyless operation of the engine, start-stop

Electronic gear -best possible control-For easy operation without effort, even in tight harbor maneuvers

Engine data display In multi-functional display

Fuel pre-filter system Including water separator for more safety

Fresh water level indicator Always be informed about the water reserve

Trip computer

For the ideal overview (consumption values, average daily consumption, used fuel since the start of the day)

Waterski assistant

Volvo Penta's electronic train speed control system for wakeboarding and waterskiing ensures constant engine speed compliance even under varying load conditions.

DAB+ antenna

For the modern transmission in the best sound quality, which also leaves room for program-accompanying additional information such as traffic data, title and artist or the latest news headlines.

Battery - Upgrade (AGM-Battery-Set)

This upgrade allows you to charge faster and with more power than conventional batteries. If necessary, you can also deliver correspondingly larger amounts of electricity to electricity onsumers.

Premium sound system

Speaker in the cockpit area, operation via glass cockpit





E-KEY

The electronic "ignition key system" from Volvo Penta. For engine start and stop at the touch of a button.

Best possible control

By using the EVC system, shifting can be performed accurately and with little effort.

Speed control system

a pre-set engine speed is maintained even in changing sea conditions



Trim assistant

ensures a pleasant driving behavior and fully automatically corrects the position of the Z-drive, which increases fuel efficiency enormously



Glass cockpit system

The glass cockpit is designed for skippers who want high performance, ease of use and built-in functions. The chartplotter with a large multitouch widescreen display presents all relevant information and instruments clearly. The individual views can be adapted to your own needs.



Extended Auto Guidance

Just enter your destination and Garmin's patented Auto Guidance technology instantly scans appropriate maps and creates a secure, virtual route on the display so you can avoid low bridges, shallow water and other obstructions on your road map.





Ultimate networked boat-app

With the free ActiveCaptain app, you can manage marine activities anywhere. It creates a simple but powerful connection between your mobile device and the glass cockpit, map material and the boating community. You have unlimited access to your cards anywhere and can purchase new ones. Smart notifications displayed on the chart plotter keep you up to date and allow you to plan trips in advance. ActiveCaptain is also automatically synchronized with the chart plotter. You will receive notifications for software updates and can decide when they should be downloaded to the device.

TOURING-PACKAGE

Camper cover

With high quality stainless steel rods. The hood can be completely closed with the side panels very easy. With a headroom of 1.91m. Including the "EASY to SUN" function

Cockpitpersenning Protects the boat from environmental influences

Sunlounger - sundeck Comfortable sunbed made of high quality material

Electric ceramic toilet with automatic flush and softclose function

Dirty water pump For easy drainage at the push of a button, the tank can be emptied if necessary

Electric anchor winch With 25m chain, anchor galvanized, overload safety switch, VA automatic rolling, can be operated from the helm

Remote control for winch For practical operation without having to stand at the driver's stand

Remote control for bow thruster

Makes any docking maneuver easy



DOTS OF SPACE PERFECT LIGHTWEIGHT

IER

....

TRAILERABLE BY INTELLIGENCE



SRX30 -YACHTLINE-

TOTAL LENGTH	10,23 m
TOTAL WIDTH	2,55 m
TAL WEIGHT thengine and trailer	3.400 kg - 3.500 kg
ERSONS	8
E-KATEGORY	В
CABINS / BEDS	3 / 5
FOTAL HEIGHT on trailer	3,03 m
DRAFT in shallow water position	0,62 m















BATHROOM

Wider, higher and lower than the predecessor, the SRX30 offers the largest bath in the Yachtline series. The 4x larger panorama roof window ensures maximum brightness and pleasant indoor climate.



UNDERFLOOR CABIN

The large underfloor cabin creates a pleasant sleeping ambience for 2 persons with its light and ventilation tower as well as the attractive design. The bed length is up to 2,20m.

SRX30 -YACHTLINE-



SMART

-No place will be given away-Both steps can be opened and provide additional storage space.






The owner's cabin is now separated from the salon by a sliding door. This space-saving solution creates a passage of maximum width.





SRX30 -YACHTLINE-

Best quality and love for the detail Everywhere you can see the optimal use of space, the many years of experience and planning of our employees. Every detail deserves the greatest pos-sible care, is 100% handmade and therefore abso-lutely unique.





BIGGEST TRAILERABLE CABIN BOAT

X30 -YACH

Cockpit / back seat area

The cockpit *r* back seat area The cockpit area of our SRX30 testifies to true greatness. It can easily accommodate 5 people on the L-shaped seating area. The backrest can be lowered completely, thus creating a huge lying surface. Inside the seat hides the easily accessible stern storage space. All this gives you the necessary flexibility and comfort for a relaxed time on your ship.







Easy access to storage compartment



The folded backrest forms a large lying surface





SRX30 -YACHTLINE-



Multi-functional roof

The robust and practical multi-functional roof can be adjusted to the respective position depending on the position of the sun. In addition, the optionally availa-ble sun protection sail can be fixed here.

Bathing platform It creates a pleasant amount of space and fits perfec-tly into the design of the SRX30 yachtline. An extra long bathing ladder helps with getting in and out.

-Chill & Go-

Water seat / gangway / bathing ladder Ideal for every beach holiday. Due to the intelligent technology, you can maximally extend the gangway when docking. When bathing, the gangway can be used as a bath seat at the water level. In the vertical state you will get an extra extra long and wide swim ladder ladder.





-Chill & Go-

A combination of lowerable water seat area and an integrated gangway, which makes it easy to get out in any situation.





"EASY TO-DO" - TECHNIC-PACKAGE

Glass cockpit 12" Chartplotter, instruments (free arrangement as desired), music and much more.

Speed control system For your ideal cruising speed

Trim assistant For reduced consumption - completely automatically Driving pleasure without compromise, ideal fuel efficiency

E-KEY System Keyless operation of the engine, start-stop

Electronic gear -best possible control-For easy operation without effort, even in tight harbor maneuvers

Engine data display In multi-functional display

Fuel pre-filter system Including water separator for more safety

Fresh water level indicator Always be informed about the water reserve

Trip computer

For the ideal overview (consumption values, average daily consumption, used fuel since the start of the day)

Waterski assistant

Volvo Penta's electronic train speed control system for wakeboarding and waterskiing ensures constant engine speed compliance even under varying load conditions.

DAB+ antenna

For the modern transmission in the best sound quality, which also leaves room for program-accompanying additional information such as traffic data, title and artist or the latest news headlines.

Batterie - Upgrade (AGM-Battery-Set)

This upgrade allows you to charge faster and with more power than conventional batteries. If necessary, you can also deliver correspondingly larger amounts of electricity to consumers.

Premium sound system

Speaker in the cockpit area, operation via glass cockpit







E-KEY

The electronic "ignition key system" from Volvo Penta. For engine start and stop at the touch of a button.

Best possible control

By using the EVC system, shifting can be performed accurately and with little effort.

Speed control system

a pre-set engine speed is maintained even in changing sea conditions

Trim assistant

ensures a pleasant driving behavior and fully automatically corrects the position of the Z-drive, which increases fuel efficiency enormously



Glass cockpit system

The glass cockpit is designed for skippers who want high performance, ease of use and built-in functions. The chartplotter with a large multitouch widescreen display presents all relevant information and instruments clearly. The individual views can be adapted to your own needs.



Extended Auto Guidance

Just enter your destination and Garmin's patented Auto Guidance technology instantly scans appropriate maps and creates a secure, virtual route on the display so you can avoid low bridges, shallow water and other obstructions on your road map.





Ultimate networked boat-app

With the free ActiveCaptain app, you can manage marine activities anywhere. It creates a simple but powerful connection between your mobile device and the glass cockpit, map material and the boating community. You have unlimited access to your cards anywhere and can purchase new ones. Smart notifications displayed on the chart plotter keep you up to date and allow you to plan trips in advance. ActiveCaptain is also automatically synchronized with the chart plotter. You will receive notifications for software updates and can decide when they should be downloaded to the device.

TOURING-PACKAGE

Side parts for the multifunctional roof (camper cover)

Made to measure in saddler quality, the side panels can be attached at the multi-functional roof and close the boat with a completely stable camper cover. There is sufficient ventilation provided by two integrated ventilation systems.

Cockpitpersenning Protects the boat from environmental influences

Sunlounger - sundeck This side part, which is attached to the multi-purpose roof, can also be shaded in the cockpit to starboard or port side

Sun protection sail - bow area The sail is used to shade the sunbathing area at the bow

Sun Protection - side part

This side part, which is attached to the multi-functional roof, can also be shaded in the cockpit to starboard or port side

Electric anchor winch

With 25m chain, anchor galvanized, overload safety switch, VA automatic rolling, can be operated from the cockpit

OCHS

Remote control for winch For practical operation without having to stand at the driver's stand

Remote control for bow thruster Makes any docking maneuver easy

DINGHY - PACKAGE

Trim flaps

The specially adjustable lamella technology provides the ideal lateral and bow balance at the touch of a button and for improved sliding properties with carried dinghy.

Electric stern winch

With this you can pull your dinghy easily out of the water -it can't be more comfortable-

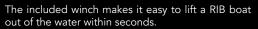
Stern refitting Extra reinforced and adapted stern construction for carrying the dinghy up to 60kg

Slipping assistance / slip roller / gangway roller to ensure a smooth process

Additional telescope ladder provides an additional entry point to the gangway / ladder combination

LED light package

Underwater lighting and indirect illumination of the side emblems in the stern area. Ideal for beautiful ambience of the underwater world and for evening landings









£

MULTI-FUNCTIONAL ROOF WATER SEAT & GANGWAY DINGHY-PACKAGE TRAILERABLE











GANGWAY

DC









OUR INBOARD ENGINE TECHNIC







THE HIGHER POWER REAR POWER PACK The Volvo Penta Aquamatic rear-wheel drive is a perfectly tuned package, with each part designed

to work seamlessly and smoothly. Benefit from many advantages like this:

- Duoprop for better handling and higher performance
- Fresh water cooling for longer life standard
- Low center of gravity for a more comfortable ride
- Unspoilt stern for easy access to the water
- Lower fuel consumption
- The lower noise and vibration development ensures more comfort on board
- Improved handling and easier maneuvering
- Compact, integrated system at the stern offers more space for the engine
- Higher fuel efficiency better performance due to better propeller shaft angles
- Tipping up function of the drive as impact protection
- The exhaust gases are directed by the drive into the propeller flow and away from the boat



DUOPROP (double propeller)

With this drive package, you get an engine and a drive train that are harmoniously matched to each other. So the tremendous torque can be translated into superior power and performance for the ride.

Duoprop propellers are designed as an integral part of the propulsion system and offer extremely efficient and calculable handling:

- No wheel effect
- Closer turning circle
- Improved straight-line stability





TRIMMING FOR A BETTER DRIVING EXPERIENCE

The rear-wheel drive has a trimmer, that means that the drive angle and thus also the propeller jet can be adjusted vertically. This ensures that the hull runs in all conditions at an optimal angle to the water surface. If you choose the optional Powertrim Assistant, this software will automatically take care of adjusting and optimizing the drive trim for the best possible driving position. The function brings you quickly into the gliding ride and compensates wind and load.

FIRST-CLASS FUEL EFFICIENCY

An Aquamatic Duoprop system offers high efficiency and high performance while reducing fuel consumption by up to 30 percent compared to most inboard and outboard applications.



EFFICIENCY YOU CAN FEEL

Due to the larger effective propeller blade area, Aquamatic Duoprop engines are more efficient and save up to 30 percent fuel. With the direct injection, you get more energy out of every drop of fuel. In addition, variable timing optimizes every movement of the intake and exhaust valves in terms of speed and load. The bottom line is that it means you get more torque and acceleration in all engine speeds.



PLEASURE IS IN THE CENTER

Volvo Penta's speed control automatically keeps the engine at a constant speed during load changes, such as when a wakeboarder is tightly cruising, turning maneuvers or when the sea is rough. The engine makes micro adjustments to the throttle, so you can focus on driving pleasure.



BETTER GRIP IN THE WATER

The larger effective propeller blade area of the counter-rotating duoprop propellers delivers unmatched performance, agile handling and excellent grip in the water. For you, this means more fun at any speed.





TRAILERABLE BY INTELLIGENCE





Valid from 11/20

ÖCHSNER-BOOTE GmbH & Co. KG Brückentorstr. 24 97273 Kürnach b. Würzburg Telefon: +49 9367 3265 info@oechsner-boote.de Managing director: Florian Öchsner

Layout and content: Sven Küffner Florian Öchsner

The pictured boats can, contrary to the basic equipment, show special equipment, which is not included in the basic price. Therefore, discuss all details with your sales person before purchasing.

Pictures can easily differ from reality by further facelifts. Colors may differ from the color in this booklet. Some of the pictures are photomontages, as it was not possible to take pictures in the sea before the printing deadline. Products can change at any time without announcement and may very depending on local conditions and requirements.

Printing errors, typographical errors, changes and errors excepted. Printed sketches are not necessarily true to scale.

Always worth to click:

www.oechsner-boote.de

Here you will find all the news, test reports and current informations about our product range.

